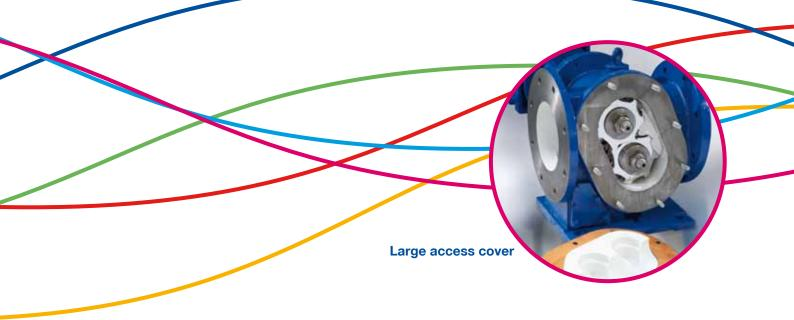
# EZstrip™ TR Muncher®









### What can you do in 21/2 hours?

Mono first began manufacturing progressing cavity pumps in 1935, followed by the Mono Muncher® range of grinders in 1981, and has continued to engineer industry leading products for over 75 years.

The new EZstrip<sup>™</sup> pump design was launched in 2009 offering a range of operation and maintenance benefits and has proved to be a great success amongst end users.

Following on from this successful launch we have now incorporated the same maintenance benefits into our Muncher® range of grinders offering an option for a complete EZstrip™ package.

### **EZstrip™ TR Muncher®**





### **Features & Benefits**

The EZstrip<sup>TM</sup> TR Muncher<sup>®</sup> is an extension to our Muncher<sup>®</sup> range of grinders, offering a choice of cutter materials and thickness for effective and efficient grinding of solids.

- Full access port allowing ease of inspection (CT201).
- Maintain in place of the cutters and spacers (CT201).
- Easily removed cutter stack.
- No special tools required.
- Reduced maintenance downtime.
- Increased labour savings.
- No need to disconnect pipework.
- · Operational parameters are unaffected.

Capacity	up to 440m³/h on raw sewage

up to 330m3/h on 4% sludge



### Maintain in Place (M.I.P.)

To minimize the time and cost involved when maintaining a conventional grinder/macerator, the EZstrip™ can easily be maintained in place, without disconnecting or removing any pipework.

Currently, the removal of the cutting elements from a typical grinder/macerator requires removal from site and can take up to two days to complete.

With the EZstrip™, the complete cutter stack can be inspected and replaced within two and a half hours.

1. CT201 - Clear access to cover screw



4. Loosen and remove shaft lock nuts



2. Remove retaining screws



5. Remove cutters and spacers



3. Remove large access cover for visual inspection of cutters



6. Inspect/replace cutters, spacers and shafts



### **Performance Data**

	% D.S/M³/HR										
Model	0	2	4	6	8						
CT201	118	100	85	63	52						
CT203	242	210	183	155	125						
CT205	440	388	330	276	225						



### **Cost Savings**

To fully appreciate the potential cost savings when installing an EZstrip™ Muncher®, the following examples have been calculated:

#### **CUTTER INSPECTION**

	Standard	EZstrip™
Maintenance time Inspection	90 minutes	30 minutes
Labour cost per inspection	£53	£18
SAVINGS PER INSPECTION		£35.00

#### **CUTTER REPLACEMENT**

	Standard	EZstrip™
Time to replace cutters/spacers	9 hours	2 1/2 hours
Cost per replacement	£321	£87.50
TOTAL SAVINGS		£233.50
Inspection and maintenance hours per Muncher life	60	17.5
Cost over Muncher life	£2,100	£612.50
SAVINGS OVER MUNCHER LIFE		£1,487.50
Maintenance hours per Muncher life for full asset base	900	263
Cost over Muncher life	£31,500	£9,205
SAVINGS OVER MUNCHER LIFE - FULL ASSET BASE		£22,295

#### **ASSUMPTIONS**

Labour costs per hour	£35	
Muncher life	10 years	
Asset base / Muncher population	15	

A typical Grinder will have one annual inspection and one maintenance intervention every two years.

Calculations based on a standard size CT201 TR Muncher®

#### Maintain in place

Quick and easy removal of rotating parts with no electrical disconnection required.

#### **Cartridge assembly**

A pre-assembled cutter cartridge is available, with a 2 year warranty, to allow an even faster re-assembly time.

#### **Service Exchange**

A complete, competitively priced, replacement unit can be provided on a short lead time to reduce strip and repair down time and costs.

#### **Energy efficiency motors**

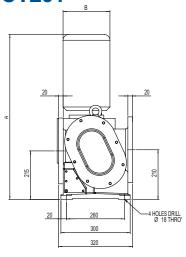
As an additional benefit to the low installation power we now fit motors to reduce operating costs further.

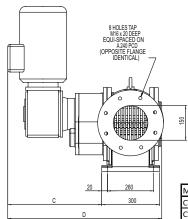
#### Low running speeds

Reduced wear for a longer working life which extends the periods between routine maintenance.

## **Dimensions (mm)**

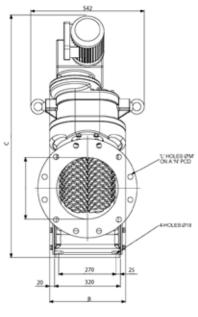
### **CT201**

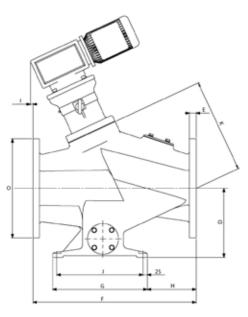




Model No	kW	Α	В	С	D	Wt Kg (Approx)
CT201D	1.5	700	186	400	700	140
CT201D	2.2	715	203	430	730	175

### CT203/205





MODEL No.	kW	Α	В	С	D	Е	F	G	Н	I	J	K	L	М	N	0	Wt. Kg
CT203C		100	370	1020	205	24	489	410	124	140	360	363	8	18	180	220	290
CT203D		150	370	1050	230	25	540	410	155	40	360	354	8	22	240	285	290
CT203E	1.5	200	370	1050	256	29	591	410	205	16	360	341	12	22	295	343	290
CT205F		250	370	1190	281	32	692	460	205	30	410	494	12	26	355	406	345
CT205G		300	370	1190	332	32	794	460	263	-17	410	472	12	26	410	483	345
CT203C		100	395	1130	205	24	489	410	124	169	360	363	8	18	180	220	340
CT203D		150	395	1170	230	25	540	410	155	97	360	354	8	22	240	285	340
CT203E	2.2 - 4.0	200	395	1170	256	29	591	410	205	72	360	341	12	22	295	343	340
CT205F		250	395	1310	281	32	692	460	205	87	410	494	12	26	355	406	390
CT205G		300	395	1310	332	32	794	460	263	40	410	472	12	26	410	483	390

All dimensions in mm's, unless otherwise stated and for guidance only.

For full certified drawings or assistance, please contact Mono.

#### **Europe**

Mono Pumps Ltd, Martin Street, Audenshaw Manchester, M34 5JA, England T. +44 (0)161 339 9000 E. info-mono@nov.com

> D.M.I EST, 56, rue du Pont 88300 Rebeuville, France T. +33 (0)3 29 94 26 88 E. dmi-est@dmi-est.fr

#### **Americas**

NOV Monoflo, 8708 W. Little York Rd, Suite 100 Houston, Texas 77040, USA T. +1 281 854 0300 E. monoflo@nov.com

> NOV Monoflo S.A., Ing Huergo 2239 (1842) Monte Grande Pcia. de Buenos Aires, Argentina T. +54 11 4290 9940/50 E. monoflo@nov.com

> > NOV Monoflo, 5702 63rd Ave Alberta, Lloydminster T9V0Y4, Canada T: + 1 780 875 5504 E: info.monoflo@nov.com

#### Australasia

Mono Pumps (Australia) Pty Ltd 75 Frankston Gardens Drive Carrum Downs, Victoria 3201, Australia T. 1800 333 138 E. ozsales@nov.com

> Mono Pumps (New Zealand) Ltd 35-41 Fremlin Place, Avondale Auckland 7, New Zealand T. +64 (0)9 829 0333 E. info@mono-pumps.co.nz

#### Asia

Mono Pumps Ltd, Building 5, Madong Industrial Park 1250 Sicheng Road, Malu Town, Jiading District Shanghai 201801, P.R. China T. +86 (0)21 3990 4588 E. monoshanghai@nov.com

www.mono-pumps.com









